



ENVIRONMETALLY FRIENDLY

• Variable speed engine control for improved fuel efficiency reducing operating cost

POWER & PERFORMANCE

• 50%* faster full elevation time (* actuals might vary increasing workers efficiency)

MORE ACCESS

• Half a meter more horizontal reach for an increased work envelope.

GREATER STRENGTH

• 250kg in basket vs 230kg before allowing you to carry more tools or materials to stay on a job longer.

Standard Features

- 1.24m (4ft 1in) Articulating Jib
- Platform 0.76m x 1.83m (30in x 72in) Side Entry
- 180 Degree Hydraulic Platform Rotator • Platform Console Machine Status
- Light Panel¹ • AC cable to Platform
- 5 Degree Tilt Alarm/Indicator Light
- Swing Out Engine Module
- Improved Multi-Function Controls
- Dura Tough gull-wing turntable hoods
- 12V-DC Auxiliary Power

- Hourmeter
- Interactive Display at Ground Controls
- Proportional Controls
- Control ADE[®] System
- Lifting/Tie Down Lugs • Horn
- Four-Wheel Hydrostatic Drive
- Oscillating Axle
- Cast Aluminum Control Box
- Motion Alarm
- Reduced Time to Full Height

Accessories & Options

- 0.76m x 1.22m (30 x 60in) Platform
- Inward Self-Closing Swing
- 0.76m x 1.22m (30 x 48in) Platform
- 13mm (1/2 in) Air Line to Platform
- AC Generator
- Flashing Amber Beacon Hostile Environment Kit³
- Light Package

1. Provides indicator lights at platform control console for system distress, low fuel, 5 deg nt, and foot switch status.

2. Includes battery blanket, hydraulic tank heater, block heater (GM), glow plugs (Deutz).

3. Includes boom wipers, cylinder bellows and console cover.

4. Includes arctic hydraulic hoses (drive and steer only) and main boom cable, extreme cold engine oil, fuel conditioner, engine block heater, battery blanket, glow plugs, hydraulic tank heater, and oversized footswitch

Note: Some options may increase lead time, and some option combinations may not be available.



- Operator Tool Tray
- Accessory Packages SkyPower[®] Package
- SkyGuard[®]
- PipeRack Catalytic exhaust purifier

Standard Specifications

Power Source

 Diesel Engine	36.4 kW
Deutz D2.3 L3 Stage IIIA Fuel Tank Capacity	60.5 L
Hydraulic System • System Capacity	144 L

System Capacity

 Tank Capacity Auxiliary Power

Tyres

Standard

• Optional Non-Marking Tires 33/1550 x 16.5 Foam Filled Superwide tyres 315/55 D20 foam filled tyres

136 L

12V-DC

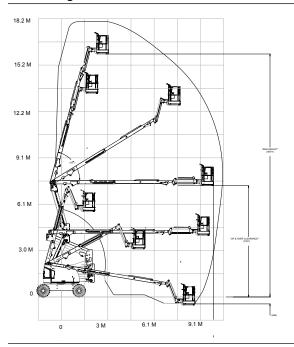


Λ **ARTICULATING BOOM LIFT**

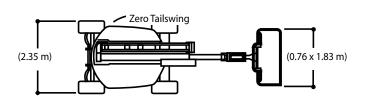
Performance

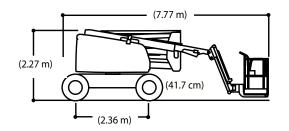
Platform HeightHorizontal Outreach	16 m 10 m
 Up and Over Height 	7.3 m
Swing	355 Degrees Non-Continuous
 Platform Capacity 	
Unrestricted	250 kg
Platform Size	0.76 x 1.83 m
Platform Rotator	180 Degrees Hydraulic
• Jib	1.24 m
Range of Articulation	144 Degrees (+76, -69)
• Weight	7,985 kg
Max Ground Bearing Pressure	5
(With Pneumatic Tires)	6.6 kg/cm ²
Drive Speed	6.8 km/hr
Gradeability	45%
Axle Oscillation	10 cm
• Turning Radius	
Inside	2.06 m
Outside	4.78 m

Reach Diagram



Dimensions





IMPORTANT

JLG is continually researching and developing products and reserves the right to make modifications without prior notice. All data in this document is indicative. Certain options or country standards will increase weight. Specifications may change to meet country standards or with the addition of optional equipment.



JLG EMEA BV

Polaris Avenue 63 2132 JH Hoofddorp The Netherlands Tel: +31 (0)23 565 5665 Fax: +31 (0)23 557 3750 www.jlg.com

An Oshkosh Corporation Company